

ALC:

R

1

2015/16 DESIGNED FOR LIVING















Flamerite Fires offers a range of high-quality electric fires, designed to inspire. From the ultra-modern to the classically cosy, from the quirky to the elegant, a Flamerite fire will provide a striking focal point in any style of room. Many of the models offer a choice of fuel bed and trim, allowing customers to personalise their fire to suit their setting.

Floor stand Wall moun Wall moun Stoves and Inset fires Specification

OMNIGUDE®

on our website.

A fully enchanced and rich projected flame image.

RADI*Aflame^{3D}* a deep fuel reflection.

RADIAFlame A strong and radiant curved flame image at the centre of fuel bed.

| ding suites | 4-17 |
|---------------|-------|
| nted suites | 18-25 |
| nted fires | 26-31 |
| d Cast Suites | 32-41 |
| | 42-49 |
| ons | 50-51 |
| | |





A tilting glass panel that enhances the flame picture creating infinity depth, encloses the fuel bed and conceals the heater.

There are five attractive flame pictures featured in the Flamerite Fires range, which can be enjoyed with or without heat. Each of them low energy LED as standard. Scan the QR code to view video







A strong and radiant flame image with





LED lighting is standard or an option on this product.



A warm and lively flame image with a deep fuel reflection.



A warm and lively curved flame image at the centre of the fuel bed.



- Multifunction remote control including dimmer
- Discreet alternative manual override control panel
- Separate LED suite lighting with on/off
- Choice of fuel effects: Pebbles as standard or with Driftwood as a cost option
- Starlight White colour finish
- Hidden heater with 2 heat settings 750w/1500w







JUNAI

A choice of Omni 2 or OmniGlide concealed heat with infinity flame picture and enclosed fuel bed
 Multifunction remote control including dimmers
 Discreet manual override control panel
 2 heat settings 1000w/2000w
 Choice of fuel effects: White & Glass pebbles or with Log & Embers as cost option
 Portland stone colour finish
 Choice of OmniGlide Fire front (p26-27)

OMNIGNDE®

essence RADIAFlam



- Multifunction remote control including dimmer
- Discreet alternative manual override control panel
- Choice of fuel effects: Pebbles or Coal
- Oak colour finish with a choice of Black Granite or Portland Stone effect back panel and hearth
- Choice of C'ero fire (p.48) Brass or Silver
- Hidden heater with 2 heat settings 1000w/2000w





CADENZA

Choice of discreet manual or remote control including dimmer
Coice of fuel effects: Coal, Glass or White pebbles
Choice of Sonata fire silver or brass (p.47)
Hidden heater with 2 heat settings 750w/1500w
Portland stone finish



3D

RADIA





- Multifunction remote control including dimmer
- Discreet alternative manual override control panel
- Separate LED suite lighting with on/off
- Choice of fuel effects: Pebbles as standard or with Driftwood as a cost option
- Starlight White colour finish
- Hidden heater with 2 heat settings 1000w/2000w







 Multifunction remote control including dimmer • Discreet alternative manual override control panel • Separate LED suite lighting with on/off • Choice of fuel effects: Pebbles as standard or with Driftwood as a cost option • Starlight White colour finish • Hidden heater with 2 heat settings 1000w/2000w





MERCIA

- Multifunction remote control including dimmer
- Choice of fuel effects: Pebbles as standard or with Driftwood as a cost option
- Portland colour finish
- Hidden heater with 2 heat settings 1000w/2000w




- Multifunction remote control including dimmer
- Discreet alternative manual override control panel
- Separate 16 colour LED suite lighting
- Choice of fuel effects: White & Glass pebbles or with log & embers as a cost option
- Choice of colour finish: Starlight White or Beige Marfil
- Hidden heater with 2 heat settings 1000w/2000w















- Multifunction remote control including dimmer
- Choice of fuel effects: Pebbles as standard or with Driftwood as a cost option
- Portland colour finish
- Hidden heater with 2 heat settings 1000w/2000w

RADIA Curve



flamerite fires

Multifunction remote control including dimmer
 Choice of fuel effects: Pebbles as standard or with Driftwood as a cost option

 Portland colour finish
 Hidden bester with 2 best settings 750w/1500w

• Hidden heater with 2 heat settings 750w/1500w









SOPHIA

- Multifunction remote control including dimmer
- Choice of fuel effects: Pebbles or Coal
- Ivory Cream colour finish
- Hidden heater with 2 heat settings 750w/1500w







MANHATTAN

 Multifunction remote control including dimmer • Discreet alternative manual override control panel Logs fuel effect Portland colour finish • Hidden heater with 2 heat settings 1000w/2000w







- Multifunction remote control including dimmer
- Discreet alternative manual override control panel
- Choice of fuel effects: Coal or Logs
- Beige Marfil colour finish
- Hidden heater with 2 heat settings 1000w/2000w







- Multifunction remote control including dimmer
- Discreet alternative manual override control panel
- Choice of fuel effects: Coal or Logs
- Choice of colour finish: Oak or Mahogany with Brass or Silver fire
- Hidden heater with 2 heat settings 1000w/2000w







- Multifunction remote control including dimmer
- Discreet alternative manual override control panel
- Choice of fuel effects: Coal or Logs
- Oak or Mahogany colour finish with a choice of Black Granite or Portland Stone effect back panel and hearth
- Choice of Brass or Silver fire
- Hidden heater with 2 heat settings 1000w/2000w















LUMA

• Available in 3 sizes 900, 1200 & 1360 Multifunction remote control including dimmer • Discreet alternative manual override control panel • Separate 16 colour LED suite lighting • Choice of fuel effects: White and Glass pebbles or with Log & Embers as a cost option • 3D bowl fuel bed option on 900 & 1200 • Colour finish: Ivory Cream & Pastel Grey • Hidden heater with 2 heat settings 1000w/2000w









- Multifunction remote control including dimmer
- Discreet alternative manual override control panel
- Choice of fuel effects: White and Glass pebbles or with Log & Embers as a cost option
- OmniGlide concealed heat with infinity flame picture and enclosed fuel bed as cost option (1360 only)
- Colour finish: Ivory Cream & Pastel Grey (p.2)
- Hidden heater with 2 heat settings 1000w/2000w

RADIA Lame Construction







- Multifunction remote control including dimmer
- Discreet alternative manual override control panel
- Separate LED suite lighting with on/off
- Choice of fuel effects: Pebbles as standard or with Driftwood as a cost option
- Starlight White colour finish
- Hidden heater with 2 heat settings 750w/1500w



essence







• Multifunction remote control including dimmer • Discreet alternative manual override control panel • Separate LED suite lighting with on/off • Choice of fuel effects: Pebbles as standard or with Driftwood as a cost option • Starlight White colour finish • Hidden heater with 2 heat settings 1000w/2000w









SABATINI EXTRA

- Multifunction remote control including dimmer
- Discreet alternative manual override control panel
- Separate CFL suite lighting with on/off
- Choice of fuel effects: Pebbles or Coal as standard or Driftwood as a cost option
- Portland colour finish
- Hidden heater with 2 heat settings 1000w/2000w
- Alternative floor standing option with use of additional plinth
- Available with a silver decorative frame as cost option (pictured)





AKAROA

- Multifunction remote control including dimmer
- · Discreet alternative manual override control panel

- Choice of fuel effects: Pebbles as standard or with Driftwood as a cost option
- Portland colour finish
- Hidden heater with 2 heat settings 1000w/2000w

J flamerite fire



ASPIRATION

- Multifunction remote control including dimmer
- Choice of fuel effects: Pebbles as standard or with Driftwood as a cost option

RADIAFlame

- Portland colour finish
- Hidden heater with 2 heat settings 1000w/2000w





- · Multifunction remote control including dimmer
- Discreet alternative manual override control panel
- Separate CFL suite lighting with on/off
- Choice of fuel effects: Pebbles as standard or with Driftwood as a cost option
- Portland colour finish
- Hidden heater with 2 heat settings 750w/1500w
- Alternative floor standing option with use of additional plinth

















OMNI GLIDE & OMNI 2

 Omni 2 open fuel bed • OmniGlide concealed heat with infinity flame picture and enclosed fuel bed • Multifunction remote control including dimmers • Discreet manual override control panel • 2 heat settings 1000w/2000w • Choice of fuel effects: White & Glass pebbles or with Log & Embers as cost option • Choice of colour finish: Gun metal or Black mirror, Cream or Graphite Inset or wall mountable



3D















- Multifunction remote control including dimmer
- Discreet alternative manual override control panel
- Choice of fuel effects: Pebbles or Coal as standard or with Driftwood as a cost option
- Choice of colour finish: Silver or Black Mirror, Stone or Graphite
- Hidden heater with 2 heat settings 1000w/2000w
- Wall mounted with inset option
- Silver outer trim available as cost option





- Multifunction remote control including dimmer
- Discreet alternative manual override control panel
- Choice of fuel effects: Pebbles or Coal as standard or with Driftwood as a cost option
- Choice of colour finish: Black Mirror, Stone or Graphite
- Hidden heater with 2 heat settings 1000w/2000w
- Wall mounted with inset option















SPARTAN

- Multifunction remote control including dimmer
- Discreet alternative manual override control panel
- Choice of fuel effects: Pebbles or Coal as standard or with Driftwood as a cost option
- Choice of colour finish: Black or Silver interior Mirror
- Hidden heater with 2 heat settings 1000w/2000w
- Wall mounted with inset option





- Multifunction remote control including dimmer
- Discreet alternative manual override control panel
- Choice of fuel effects: Pebbles or Coal as standard or with Driftwood as a cost option
- Choice of colour finish: Black or Silver interior Mirror
- Hidden heater with 2 heat settings 1000w/2000w
- Wall mounted with inset option











LANDSCAPE

- Multifunction remote control including dimmer
- Discreet alternative manual override control panel
- Choice of fuel effects: Pebbles as standard or with Driftwood as a cost option
- Choice of colour finish: Black or Silver
- Hidden heater with 2 heat settings 750w/1500w

RADIAFlan





VALLIANT

- Multifunction remote control including dimmer
- Discreet manual controls for on/off and heater
- Hidden heater with 2 heat settings 1000w/2000w
- Choice of fuel effects: Pebbles or Coal
- Wall mounted with inset option
- Open fuel bed













- Discreet manual controls for on/off and heater, remote available as cost option
- Black or Stainless colour finish
- Hidden heater with 2 heat settings 1000w/2000w
- Choice of flue pipes as cost option straight or right angled
- Choice of fuel effects: Coal as standard, Log or Pebbles with 16 colour internal lighting as cost option

SOLAR*Flate^{3D}*



essence



- Multifunction remote control including dimmer
- Discreet alternative manual override control panel
- Choice of fuel effects: Coal or Logs
- Choice of colour finish: Black or Cream
- Hidden heater with 2 heat settings 1000w/2000w
- Choice of flue pipes straight or right angled













- Optional multifunctional remote control including dimmer
- Discreet manual controls for on/off and heater
- Choice of fuel effects: Logs or Coal
- Extreme Pebble effect available with features Apollo Small Extreme (p32)
- Black and Stainless colour finish
- Hidden heater with 2 heat settings 1000w/2000w



essence

CAST OPTIONS

TENNYSON

| Any of the casts may be sold separately or used with the | • |
|--|---|
| Aubade, Brontë 48", Brontë 54", Austen 54", Grand Corbel | • |
| 54", and Petit Corbel 48" fireplaces. | • |









- Multifunction remote control including dimmer
- Discreet alternative manual override control panel
- Choice of fuel effects: Coal or Logs
- Hidden heater with 2 heat settings 1000w/2000w



- Separate on/off LED suite lighting with stove insert
- Choice of colour finish: Ivory Cream or Starlight White
- Available with choice of Tennyson cast (p. 35) or Atom (p. 33) and Apollo stove (p. 32)







essence



- Separate on/off LED suite lighting
- Starlight White colour finish
- Available with choice of Tennyson cast (p. 35) or Atom (p. 33) and Apollo stove (p. 32)









GRAND CORBEL 54"

- Separate on/off LED suite lighting with stove insert
- Starlight White colour finish
- Available with choice of Tennyson cast (p. 35) or Atom (p. 33) and Apollo stove (p. 32)

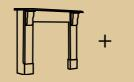


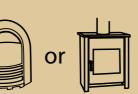




PETIT CORBEL 48"

- Separate on/off LED suite lighting with stove insert
- Starlight White colour finish
- Available with choice of Tennyson cast (p. 35) or Atom (p. 33) and Apollo stove (p. 32)











• Separate on/off LED suite lighting with stove insert



• Available with choice of Tennyson cast (p. 35) or Atom (p. 33) and Apollo stove (p. 32)



- Separate on/off LED suite lighting with stove insert
- Ivory Cream colour finish
- Available with choice of Tennyson cast (p. 35) or Atom (p. 33) and Apollo stove (p. 32)





Oak colour finish









CISCO

- Hearth fire with slim inset
- Extreme option with highlighted back lit fret
- Choice of fuel effects: Coal, White or Glass pebbles
- Choice of colour finish: Silver or Brass
- Hidden heater with 2 heat settings 1000w/2000w
- Hidden control switches
- Wall spacer available to avoid inset







HUDSON

- Hearth fire with slim inset
- Extreme option with highlighted back lit fret
- Choice of fuel effects: Coal, white or Glass pebbles
- Choice of colour finish: Silver or Brass
- Hidden heater with 2 heat settings 1000w/2000w
- Hidden control switches
- Wall spacer available to avoid inset







REGAN

- Choice of fuel effects: Coal or Logs
- Choice of colour finish: Silver or Brass
- Hidden heater with 2 heat settings 1000w/2000w
- Hidden control switches
- Wall spacer available to avoid inset
- Hearth fire with slim inset







TYRUS

- Choice of fuel effects: Coal or Logs
- Choice of colour finish: Silver or Brass
- Hidden heater with 2 heat settings 1000w/2000w

RADIA Flame^{3D} Sessence

- Hidden control switches
- Wall spacer available to avoid inset
- Hearth fire with slim inset



TYRUS 22

- Hearth fire with slim inset
- Choice of fuel effects: Coal, White or Glass
- Choice of colour finish: Silver or Brass
- Hidden heater with 2 heat settings 1000w/2000w
- Hidden control switches
- Designed to be inset into a standard opening16" x 22" /41cm x 56cm











CISCO 22

- Hearth fire with slim inset
- Choice of fuel effects: Coal, White or Glass
- Choice of colour finish: Silver
 or Brass
- Hidden heater with 2 heat settings 1000w/2000w
- Hidden control switches
- Designed to be inset into a standard opening16" x 22" /41cm x 56cm

RADIAFlame^{3D} Sessence

SONATA

- Hearth fire with slim inset
- Choice of discreet manual or remote control including dimmer

- Choice of fuel effects: Coal, Glass or White pebbles
- Choice of colour silver or brass
- Hidden heater with 2 heat settings
 750w/1500w





C'ERO

- Multifunction remote control including dimmer
- Discreet alternative manual override control panel
- Choice of fuel effects: Pebbles or Coal
- Choice of colour finish: Silver or Brass
- Hidden heater with 2 heat settings 1000w/2000w
- Wall spacer available to avoid inset
- Hearth fire with slim inset









CASCADE

- · Multifunction remote control including dimmer
- Discreet alternative manual override control panel
- Choice of fuel effects: Coal or Logs
- Choice of colour finish: Black or Silver
- Hidden heater with 2 heat settings 1000w/2000w
- Hearth fire with slim inset



TAMA

- · Choice of fuel effects: Pebbles or Coal Choice of colour finish: Silver or Brass • Hidden heater with 2 heat settings 1000w/2000w Hidden control switches • Wall spacer available to avoid inset

- Hearth fire with slim inset

REID

- Choice of fuel effects: Pebbles or Coal
- Silver colour finish
- Hidden heater with 2 heat settings 1000w/2000w
- Hidden control switches
- Wall spacer available to avoid inset
- Hearth fire with slim inset






KELVIN

- Driftwood as a cost option

- Hidden control switches
- Wall spacer available to avoid inset
- Hearth fire with slim inset













- Choice of fuel effects: Pebbles or Coal as standard or
- Choice of colour finish: Silver or Brass
- Hidden heater with 2 heat settings 1000w/2000w

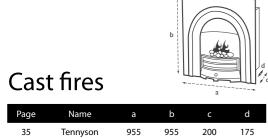






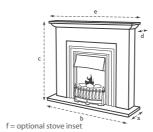
Stoves

| | | | a | * |
|------|-------------------|-----|-----|-----|
| Page | Name | а | b | с |
| 32 | Apollo Small | 460 | 555 | 285 |
| 33 | Little Atom Cream | 470 | 565 | 285 |
| 33 | Little Atom Black | 470 | 565 | 285 |
| 34 | Apollo Tall | 460 | 755 | 285 |



Floor standing suites

| Page | Name | а | b | С | d | e | f |
|------|--------------------------------------|------|------|------|-----|------|-----------------|
| 4 | Voyager | 305 | 1220 | 1060 | 230 | 1170 | |
| 5 | Junai | 1500 | 350 | 960 | | | |
| 6 | Plomo | 375 | 1220 | 1100 | 200 | 1200 | |
| 7 | Cadenza | 350 | 1200 | 1000 | 170 | 1115 | |
| 8 | Penne Blanca | 305 | 1200 | 690 | 205 | 1100 | |
| 9 | Ador | 250 | 1200 | 740 | 200 | 1000 | |
| 10 | Mercia | 380 | 1040 | 890 | 240 | 1060 | |
| 11 | Valentino | 360 | 1170 | 975 | 250 | 1170 | |
| 12 | Milan | 360 | 1200 | 855 | 235 | 1100 | |
| 13 | Lazio | 360 | 1100 | 800 | 260 | 810 | |
| 14 | Sophia | 390 | 1170 | 960 | 250 | 1170 | |
| 14 | Manhattan | 380 | 1350 | 1055 | 290 | 1350 | |
| 15 | Opera | 380 | 1435 | 1125 | 230 | 1440 | |
| 16 | Mulberry | 370 | 1100 | 760 | 260 | 1110 | |
| 17 | Mimosa | 295 | 1100 | 1000 | 230 | 1100 | |
| 36 | Bronte 48" | 375 | 1220 | 1120 | 300 | 1220 | |
| 37 | Aubade (stove deep insert) | 390 | 1220 | 1195 | 145 | 1220 | 870 x 715 x 150 |
| 37 | Aubade (stove flat wall) | 390 | 1220 | 1195 | 145 | 1220 | |
| 37 | Aubade (with cast choice) | 390 | 1220 | 1195 | 145 | 1220 | |
| 38 | Grand Corbel (stove deep insert) 54" | 390 | 1370 | 1170 | 195 | 1370 | 870 x 715 x 150 |
| 38 | Grand Corbel (with cast choice) | 390 | 1370 | 1170 | 195 | 1370 | |
| 38 | Grand Corbel (stove flat wall) | 390 | 1370 | 1170 | 195 | 1370 | |
| 39 | Petit Corbel (with cast choice) 48" | 380 | 1220 | 1145 | 195 | 1220 | |
| 39 | Petit Corbel (stove flat wall) | 380 | 1220 | 1145 | 195 | 1220 | |
| 39 | Petit Corbel (stove deep insert) | 380 | 1220 | 1145 | 195 | 1220 | 870 x 715 x 150 |
| 40 | Austen 54" | 390 | 1370 | 1160 | 280 | 1350 | |
| 41 | Bronte 54" | 390 | 1370 | 1200 | 320 | 1370 | |

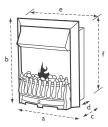


Wall mounted suites

| Page | Name | a | b | с |
|-------|-------------|------|-----|-----|
| 18 | Luma 900 | 880 | 610 | 250 |
| 18 | Luma 1200 | 1200 | 610 | 250 |
| 19 | Luma 1360 | 1360 | 550 | 250 |
| 20 | Jaeger | 1020 | 625 | 250 |
| 21 | Jaeger 1360 | 1360 | 550 | 250 |
| 22 | Voyager | 1120 | 920 | 300 |
| 23 | Ador | 1200 | 595 | 250 |
| 24 | Sabatini | 1200 | 890 | 195 |
| 24 | Akaroa | 950 | 730 | 185 |
| 24 | Aspiration | 1050 | 790 | 210 |
| 25 | Lucca | 1200 | 940 | 215 |
| 26-27 | OmniGlide® | 1050 | 575 | 190 |

| | Wall | mounted | fires |
|--|------|---------|-------|
|--|------|---------|-------|

| | | | | | | ~★ × c |
|--------------|--|--|--|--|---|---|
| Name | а | b | С | d | е | f |
| Jaeger 1360 | 1360 | 550 | 250 | 90 | 905 | 500 |
| Omniglide® | 1050 | 560 | 185 | 160 | 905 | 500 |
| Corello 800 | 820 | 590 | 180 | 125 | 540 | 550 |
| Corello 1000 | 1000 | 590 | 185 | 125 | 540 | 550 |
| Yukon 800 | 820 | 590 | 180 | 125 | 540 | 550 |
| Yukon 1000 | 1000 | 590 | 185 | 125 | 540 | 550 |
| Spartan | 1000 | 605 | 180 | 95 | 525 | 555 |
| Lazarus | 1000 | 605 | 180 | 95 | 525 | 555 |
| Landscape | 650 | 660 | 205 | 150 | 570 | 560 |
| Toro | 1000 | 605 | 180 | 95 | 525 | 555 |
| | Jaeger 1360 Omniglide® Corello 800 Corello 1000 Yukon 800 Yukon 1000 Spartan Lazarus Landscape | Jaeger 1360 1360 Omniglide® 1050 Corello 800 820 Corello 1000 1000 Yukon 800 820 Yukon 1000 1000 Spartan 1000 Lazarus 1000 | Jaeger 1360 1360 550 Omniglide® 1050 560 Corello 800 820 590 Corello 1000 1000 590 Yukon 800 820 590 Yukon 1000 1000 590 Spartan 1000 605 Lazarus 1000 605 | Jaeger 1360 1360 550 250 Omniglide® 1050 560 185 Corello 800 820 590 180 Corello 1000 1000 590 185 Yukon 800 820 590 180 Yukon 1000 1000 590 185 Spartan 1000 605 180 Lazarus 1000 605 205 | Jaeger 1360 1360 550 250 90 Omniglide® 1050 560 185 160 Corello 800 820 590 180 125 Corello 1000 1000 590 185 125 Yukon 800 820 590 180 125 Yukon 1000 1000 590 185 125 Spartan 1000 605 180 95 Lazarus 1000 605 180 95 | Jaeger 1360 1360 550 250 90 905 Omniglide® 1050 560 185 160 905 Corello 800 820 590 180 125 540 Corello 1000 1000 590 185 125 540 Yukon 800 820 590 180 125 540 Yukon 1000 1000 590 185 125 540 Spartan 1000 605 180 95 525 Lazarus 1000 605 180 95 525 |



Inset fires

| Page | Name | а | b | С | d | е | f |
|------|---------------|-----|-----|-----|-----------|-----|-----|
| 42 | Cisco | 477 | 596 | 154 | 50 | 380 | 550 |
| 42 | Cisco Extreme | 477 | 596 | 145 | 50 | 380 | 550 |
| 43 | Hudson | 502 | 610 | 170 | 70 | 380 | 550 |
| 44 | Regan | 495 | 605 | 220 | 75 | 400 | 560 |
| 44 | Tyrus | 495 | 605 | 170 | 75 | 395 | 560 |
| 45 | Tyrus 22 | 660 | 600 | 150 | 40 | 405 | 550 |
| 46 | Cisco 22 | 660 | 600 | 150 | 40 | 405 | 550 |
| 47 | Sonata | 545 | 605 | 200 | 145 | 400 | 570 |
| 48 | C'ero | 495 | 610 | 215 | 65 | 400 | 560 |
| 48 | Cascade | 490 | 630 | 200 | 90 | 400 | 565 |
| 49 | Tama | 495 | 610 | 180 | 110 or 75 | 400 | 560 |
| 49 | Reid | 485 | 610 | 175 | 60 | 380 | 550 |
| 49 | Kelvin | 495 | 605 | 180 | 75 | 400 | 560 |

www.flameritefires.com



Flamerite Fires Ltd Greenhough Road Lichfield Staffordshire WS13 7AU Tel: 01543 251122 Fax: 01543 251133 Email: info@flameritefires.com

Manufactured in the United Kingdom. All products are protected by patents, registered design and intellectual property rights. Flamerite Fires Ltd. will protect these rights. All specifications are correct at the time of publishing but are subject to change.